

DISTINCTIVE DRAPERY HARDWARE

# modern design

Modern design is an increasingly popular direction for decorative drapery hardware. Condos and lofts, minimalist window treatments, bright open spaces... all characteristic of today's effortless yet graceful lifestyle. Mirror chrome is the perfect finish for these contemporary, unadorned finial designs. They are light and bright adding that special gleam to accent the simplicity of the overall décor. For a more subtle effect, choose modern design distinctive drapery hardware in matte finish plated pewter.

Several finials in this collection are also available in many of the standard Curtains Up® finishes. The modern design collection is fresh yet classic, sophisticated and universal.







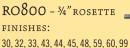












### painted finishes

**30**....HERITAGE GOLD

32.... HERITAGE COPPER

33....ANTIQUE SILVER

43....BLACK WALNUT

**44**....GOLD

**45**....BURNISHED SILVER

**48**....CHESTNUT

**59**....BLACK

### plated metal finishes

**60**....ANTIQUE PEWTER

99....MIRROR CHROME











Curtains Up® clear acrylic finials have been fashioned in two of the most timeless yet versatile designs: the Pineapple finial (fits both 1" and 11/2" rod) and the Ball finial in two sizes (to fit 1" rod and 11/2" rod). Premium acrylic offers the luxurious look of crystal but with substance and durability.

The latest finial, endcap, rosette and tieback designs refresh Curtains Up® resin collection. All are available in eight classic painted finishes.

Curtains Up® now fabricates the ever popular metal Pineapple and Mission finials to fit a 11/2" rod.







FINISH 30

FL1







FL2



30.... HERITAGE GOLD

32.... HERITAGE COPPER

33....ANTIQUE SILVER

43....BLACK WALNUT

**44**....GOLD

45....BURNISHED SILVER

**48**....CHESTNUT

**59**....BLACK



RR125 - ROSETTE



30.... HERITAGE GOLD

32.... HERITAGE COPPER

33....ANTIQUE SILVER

43....BLACK WALNUT

**44**....GOLD

45....BURNISHED SILVER

**48....** CHESTNUT

**59**....BLACK


Curtains Up® offers traverse rods in coordinated painted finishes in 1" and 11/2" diameter for those challenging installations where an unobstructed flow of curtains is needed. These traverse rods are available in painted finishes to match most finials and accessories.

Using top mounted brackets you can install lengths of 8' or more without brackets interfering with the curtain flow. Top mounted brackets are first attached to the wall. Then the traverse rod is connected by tightening the Hex head screw (key supplied) to lock the rod in place. Rods can be connected for greater length as needed.

A fling rod is recommended for use with glides and master carriers for ease of operation and minimum curtain wear. A large roller glide is suggested for the 11/2" diameter rod as it easily handles heavier treatments. A smaller nylon glide fits with both size rods for use with lighter weight curtains. Master carriers with either overlap or standard arms are available. The direction of each arm is adjustable to either a left or right orientation.

Curtains Up® finials that fit over 1" or 11/2" diameter rods will lock onto the new traverse rods. If a screw-in finial is selected, simply install the plastic plug into the end of the 1½" traverse rods.

Please note that screw-in finials are not offered for 1"diameter rods. End stops are available to hold the curtains in position at either end of the traverse rod.



A) MASTER CARRIER WITH STANDARD ARM B) MASTER CARRIER WITH OVERLAP ARM BOTH ADJUSTABLE TO LEFT/RIGHT ORIENTATION



SMALL GLIDE



LARGE GLIDE



END STOP



PLASTIC PLUG 11/2"



- Rods available in lengths of 4', 8' and 10'
- Large roller glides and small nylon glides are sold in packages of 10 pieces
- Master carriers with arm (standard or overlap) are sold individually
- End stops are sold in pairs
- Top mount and ceiling brackets are sold individually





572 - PINEAPPLE

L: 4½"- H: 2¼"- BASE: 1½" FINISHES: 30, 32, 33, 43, 48, 59



#### 773 - ACRYLIC PINEAPPLE L: 4<sup>3</sup>/<sub>4</sub>" - H: 2<sup>1</sup>/<sub>2</sub>" - BASE: 1"

FINISHES: 30. 32. 43. 59. 60. 99



### 350 - craftsman

L: 6½"- H: 3"- BASE: 2" FINISHES: 207, 209



#### 594 - CANDLESTICK

L: 33/8" - H: 35/8" - BASE: 1" FINISHES: 30, 32, 33, 43, 48, 59, 60, 99



### 774 - ACRYLIC PINEAPPLE

L: 4<sup>3</sup>/<sub>4</sub>" - H: 2<sup>1</sup>/<sub>2</sub>" - BASE: 1<sup>1</sup>/<sub>2</sub>" FINISHES: 30, 32, 43, 59, 60, 99



### 351 - windsor

L:5¾"- H:3"- BASE:2" FINISHES: 207, 209



#### 595 - CANDLESTICK

L: 3<sup>3</sup>/<sub>4</sub>" - H: 4" - BASE: 1<sup>1</sup>/<sub>2</sub>" FINISHES: 30, 32, 33, 43, 48, 59, 60, 99



#### 997 - TEMPEST

998 - TEMPEST

L: 23/8" - H: 2" - BASE: 1" FINISHES: 30, 32, 33, 43, 48, 59, 60, 99



### 352 - LATITUDE

L:5"- H:3¾"- BASE:2" FINISHES: 207, 209



### 353 - saturn

L: 4<sup>3</sup>/<sub>4</sub>" - H: 4<sup>1</sup>/<sub>2</sub>" - BASE: 2" FINISHES: 207, 209



## 596 - CILINDRO

L: 3<sup>3</sup>/<sub>4</sub>"- H: 1<sup>1</sup>/<sub>2</sub>"- BASE: 1" FINISHES: 59, 60, 99



L: 2<sup>3</sup>/<sub>4</sub>" - H: 2<sup>1</sup>/<sub>2</sub>" - BASE: 1<sup>1</sup>/<sub>2</sub>"

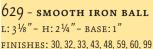
ECD1 - DOME ENDCAP L:1½"- H:1¾"- BASE:1" FINISHES: 30,32,33,43,44,45,48,59,60,99

FINISHES: 30, 32, 33, 43, 48, 59, 60, 99



### 354 - RAPHAEL

L:6"- H:3"- BASE:2" FINISHES: 207, 209



### 597 - CILINDRO L:5<sup>1</sup>/<sub>4</sub>"- H:2<sup>1</sup>/<sub>8</sub>"- BASE:1<sup>1</sup>/<sub>2</sub>"

FINISHES: 59, 60, 99



ECD15 - DOME ENDCAP L: 21/8" - H: 11/2" - BASE: 1/2"



#### ECDSW - ENDCAP

L:11/4"- H:31/4"- BASE:2" FINISHES: 207, 209



#### 632 - smooth iron ball

L: 4" - H: 23/4" - BASE: 11/2" FINISHES: 30, 32, 33, 43, 48, 59, 60, 99



FINISHES: 30,32,33,43,44,45,48,59,60,99



#### ECPSW - ENDCAP

BASE DENOTES APPROPRIATE

ROD DIAMETER SIZE.

30....HERITAGE GOLD

33....ANTIQUE SILVER 43....BLACK WALNUT

**45**.... BURNISHED SILVER

**60**....ANTIQUE PEWTER

99....MIRROR CHROME

207...HONEY BROWN

**209**... CHOCOLATE

**44**....GOLD

**59**....BLACK

**48**....CHESTNUT

32.... HERITAGE COPPER

L:11/4"- H:31/4"- BASE:2" FINISHES: 207, 209



#### 651 - mission

L:4"- H:25%"- BASE:1" FINISHES: 30, 32, 33, 43, 48, 59, 60



#### 252 - PINEAPPLE

L:5½"- H:3¼"- BASE:1½" FINISHES: 30, 32, 33, 43, 44, 45, 48, 59



#### 652 - mission

L: 4<sup>1</sup>/<sub>4</sub>" - H: 3" - BASE: 1<sup>1</sup>/<sub>2</sub>" FINISHES: 30, 32, 33, 43, 48, 59, 60



#### ECRD1 - ENDCAP

L:1<sup>1</sup>/<sub>4</sub>" - H:1<sup>1</sup>/<sub>4</sub>" - BASE:1" FINISHES: 30, 32, 33, 43, 44, 45, 48, 59



#### ECRD15 - ENDCAP

L:1"- H:2¼"- BASE:1½" FINISHES: 30, 32, 33, 43, 44, 45, 48, 59



### ECRP15 - ENDCAP

L:1½"- H:2"- BASE:1½"



### 750 - CRACKLE GLASS

L: 3½"- H: 2%"- BASE: 1" FINISHES: 30, 32, 43, 44, 45, 59, 60, 99



#### 752 - CRACKLE GLASS

L: 4½" - H: 3¾" - BASE: 1½" FINISHES: 30, 32, 43, 44, 45, 59, 60, 99



FINISHES: 30, 32, 33, 43, 44, 45, 48, 59



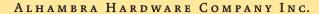
#### 770 - ACRYLIC BALL

L: 3½"- H: 2¼"- BASE: 1" FINISHES: 30, 32, 43, 59, 60, 99



#### 771 - ACRYLIC BALL

L: 5½" - H: 3½" - BASE: 1½" FINISHES: 30, 32, 43, 59, 60, 99



90 TYCOS DRIVE, TORONTO, ONTARIO M6B 1V9 TEL: (416) 780-1707 • (800) 461-0060 • FAX: (416) 780-1814 www.alhambra-hardware.com • info@steptoewife.com

